2023 Illinois School Report Card Highlights



Cass School District 63
October 2023

Understanding the Data

- ✓ The information that follows is presented to highlight key data points from the 2023 Illinois School Report Card to our parents and school community.
- ✓ This information is historical in that it is from the 2022-23 school year or prior.
- ✓ Most of the information that follows as well as additional details are provided by the Illinois State Board of Education at www.illinoisreportcard.com.

Understanding "Proficiency"

- ✓ Proficiency Illinois Assessment of Readiness (IAR) shows whether or not students have mastered a common, high standard.
- ✓ The Illinois State Board of Education specifies that the term "proficiency" refers to students demonstrating that they are "well advanced in...a branch of knowledge."
- ✓ This is a very high bar, as are the ISBE established cut scores for each subject and grade level on the IAR.

Understanding "Proficiency" (continued)

- ✓ In other words, proficiency is NOT to be confused with "grade level".
- ✓ A student can be performing at grade level and yet not achieve "proficiency" (meeting or exceeding standards) on the IAR.
- ✓ This is why even the highest achieving schools appear to have a significant portion of their students "not achieving" when, in fact, this number shows only the percentage meeting or exceeding this high standard.

Understanding Growth

- ✓ While Cass School District 63 focuses on individual student growth as the best measure, ISBE creates a group "Student Growth Percentile" to calculate growth.
- ✓ The SGP shows the growth of students relative to others in the state with a similar scale score in the preceding school year(s).
- ✓ The district focuses mostly on NWEA MAP scores to measure growth, as it gives real time data with multiple measures throughout the school year.

2023 Report Card Highlights

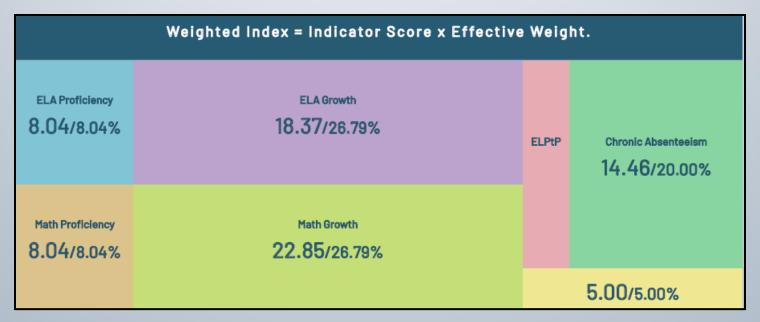
- ✓ Mathematics growth at Concord Elementary was 68 percent.
- ✓ English Language Arts scores at Cass Junior High increased from 49 percent proficiency to 60.
- ✓ Cass Junior High has one of the highest rates of students passing Algebra, with 92 percent completing Algebra before high school last year.

2023 Report Card Highlights

- ✓ The percentage of district students meeting or exceeding proficiency on both the English Language Arts and Mathematics has increased for three straight years.
- ✓ Both Concord Elementary and Cass Junior High Schools earned a Commendable designation, the second highest rating assigned by ISBE.

Overall Index ScoreSpring 2023 – Concord Elementary School

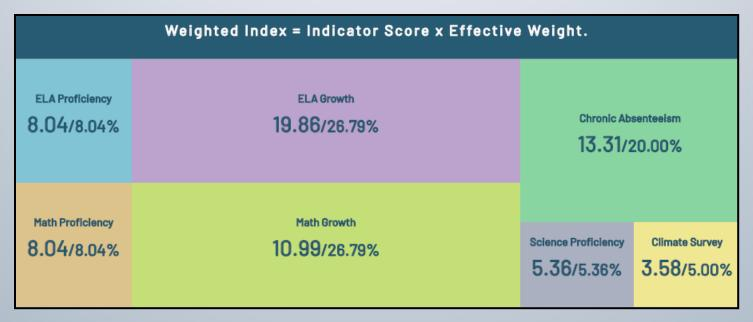
The overall index score used to determine the Commendable Rating for Concord Elementary School was 81.13.



Indicators are not included when there are less than 20 students for a data point.

Overall Index ScoreSpring 2023 – Cass Junior High School

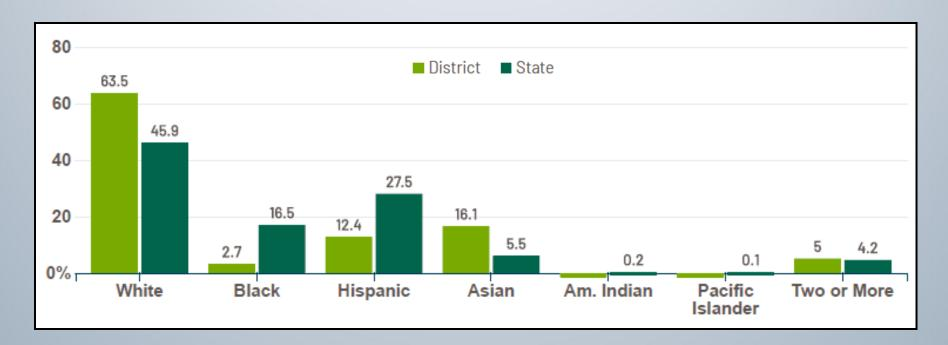
The overall index score used to determine the Commendable Rating for Cass Junior High School was 69.17.



Indicators are not included when there are less than 20 students for a data point.

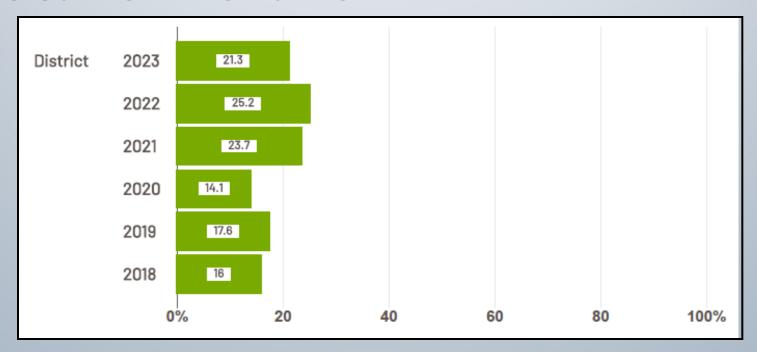
Student Demographics

Of the 765 students enrolled in the 2022-23 school year, the following table shows the racial and ethnic diversity of our children and families.



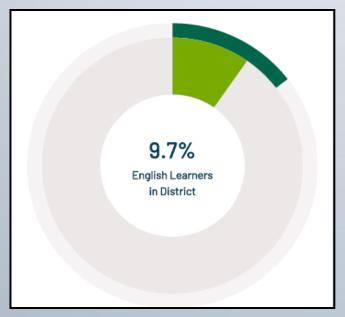
Low Income Students

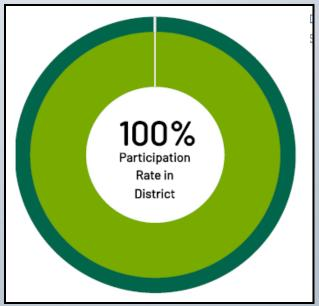
This table shows the percentage of students in the district who meet the state's low-income criteria. The statewide percentage of 49 percent is unchanged in the same timeframe.



English Language Learners

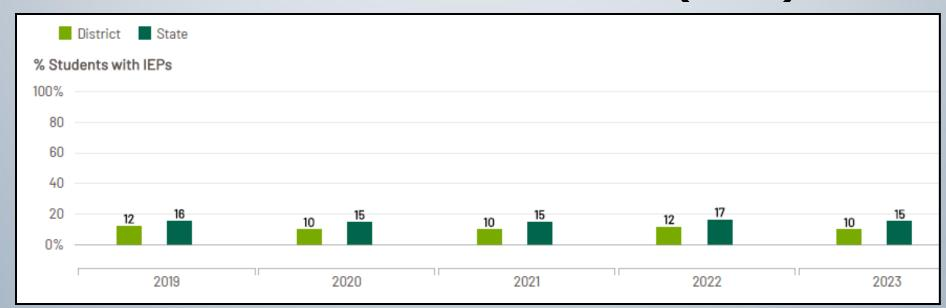
In Cass 63, 9.7 percent of students have a primary language other than English, compared to the state average of 14.6 percent. 100 percent of eligible district students took the ACCESS test.





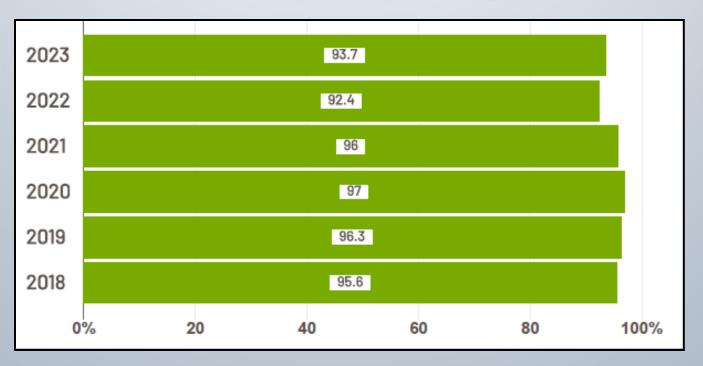
Students with IEPs

This shows the percentage of students who receive special education and related services in accordance with their Individualized Education Plans (IEPs).



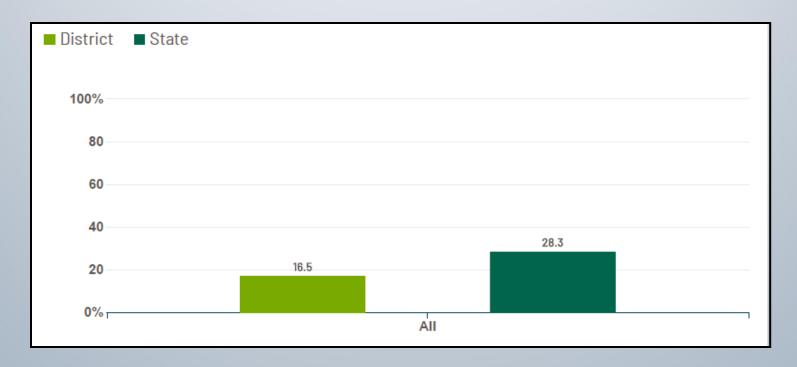
Student Attendance

The district's attendance rate of 93.7 percent is a significant increase over the 2022 rate of 92.4 percent and much higher than the state's 91.2 percent.



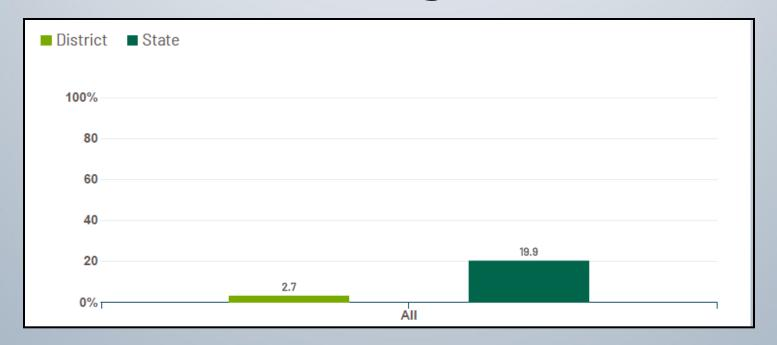
Chronic Absenteeism

Chronic absenteeism in Cass 63 dropped from 24 to 16.5 percent in 2023. The rate remained in the 28-30 percent range for the rest of the state.




Chronic Truancy

Illinois defines "chronic truant" as a student who misses 5 percent (9 days) of a school year without a valid excuse. The district average of 2.7 percent is far below the state average of 19.9.



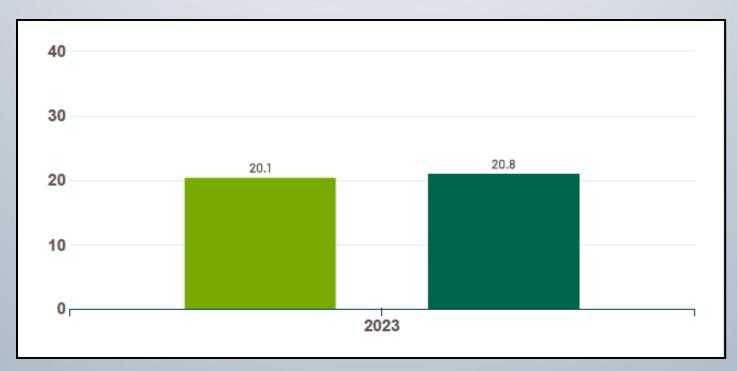
Teacher Retention

This is a three-year average percentage of teachers returning to work at the same school. Cass 63 maintains a very high teacher retention rate.




Average Class Size

The average 2022-23 class size was 20.1 students, versus the state average of 20.8. The average district class sizes over the previous five years was 19.4 to 22.5.



Teacher to Student Ratio

This is calculated using the 2022-23 school year enrollment divided by the number of full-time equivalent teachers in the district.



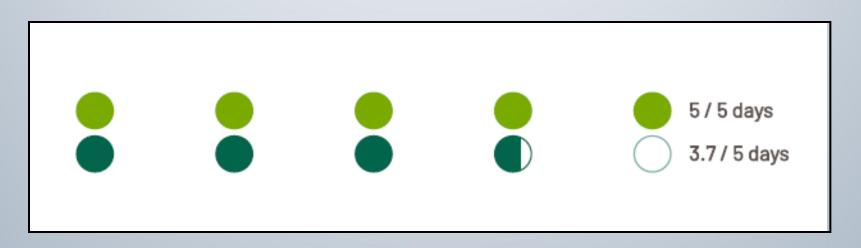
Administrator to Student Ratio

This is calculated using the 2022-23 school year enrollment divided by the number of full-time equivalent administrators in the district.

Admin Student Ratio	
District 153:1	
State 141:1	

Health and Wellness

Students in Cass School District 63 average 5 days per week of physical education, versus the state average of 3.7 days per week.



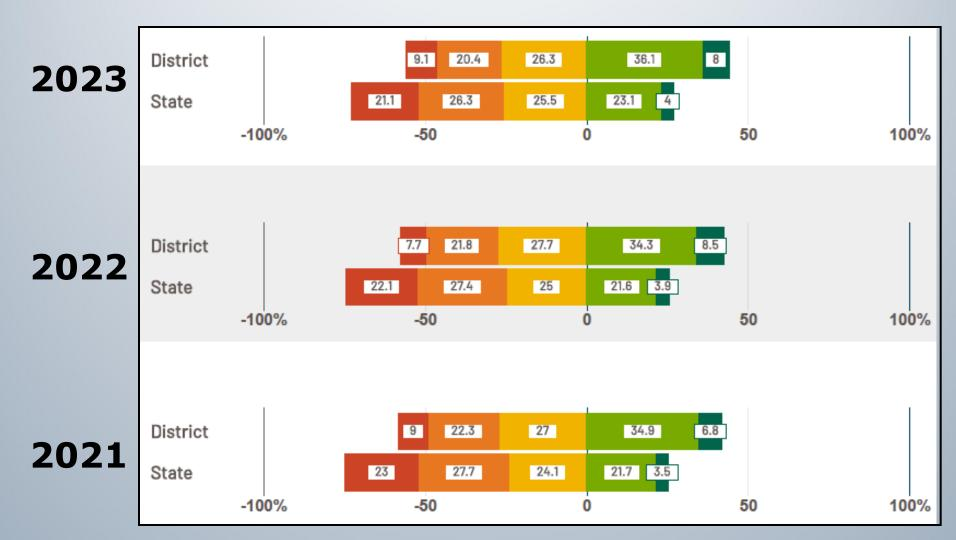
English Language Arts

IAR Three-Year History Percentage of Students Achieving Proficiency



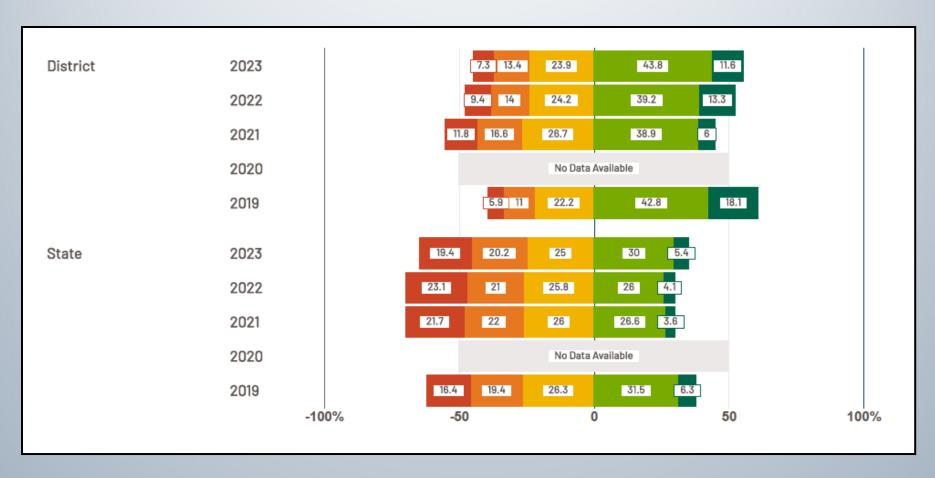
Mathematics

IAR Three-Year History Percentage of Students Achieving Proficiency

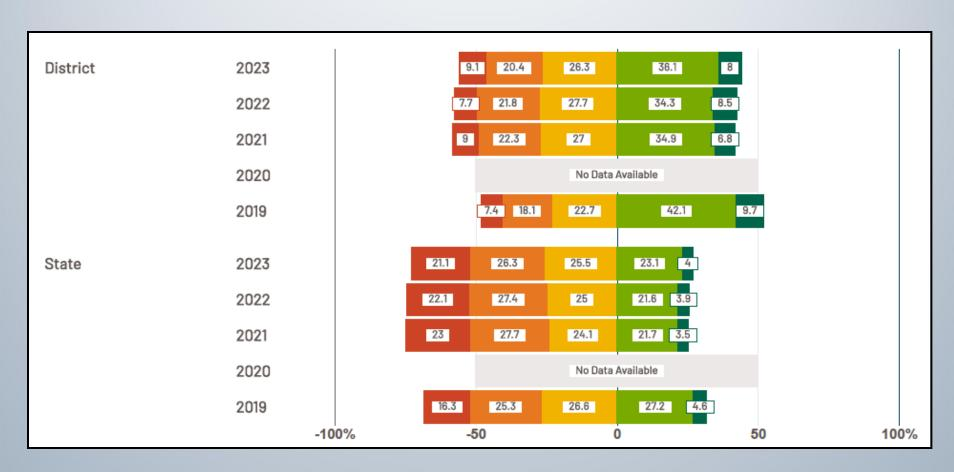


English Language Arts

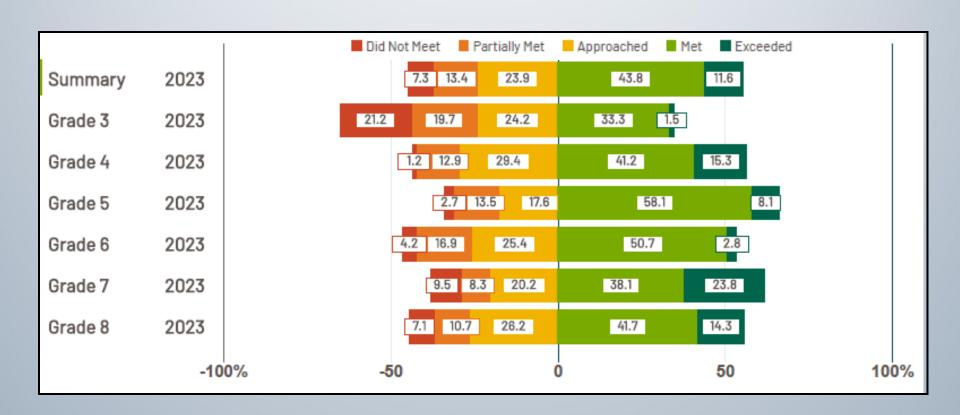
IAR Pre-Pandemic Comparison of Students Achieving Proficiency



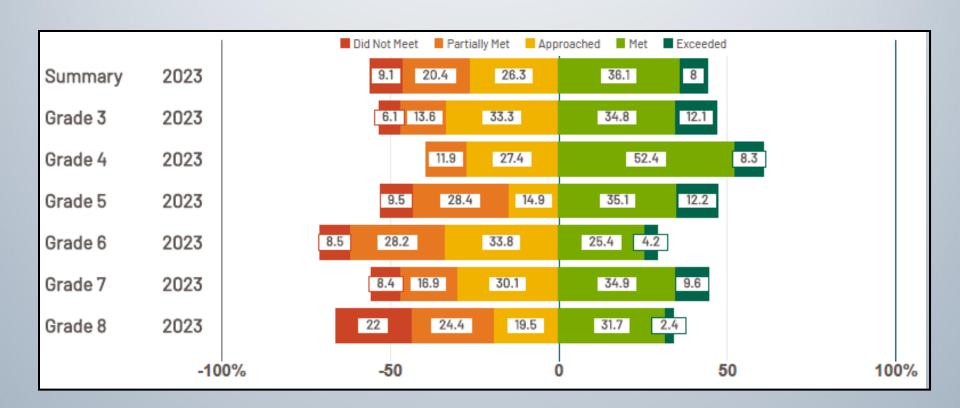
Mathematics IAR Pre-Pandemic Comparison of Students Achieving Proficiency



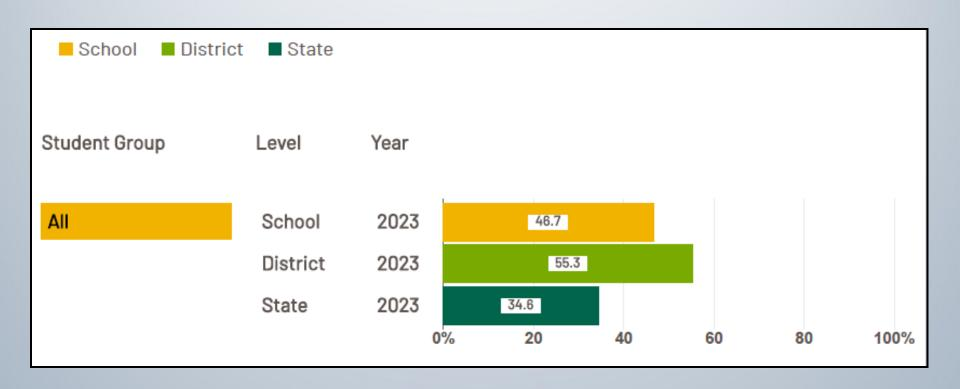
English Language Arts 2023 IAR Percent of District Students Achieving Proficiency by Grade Level



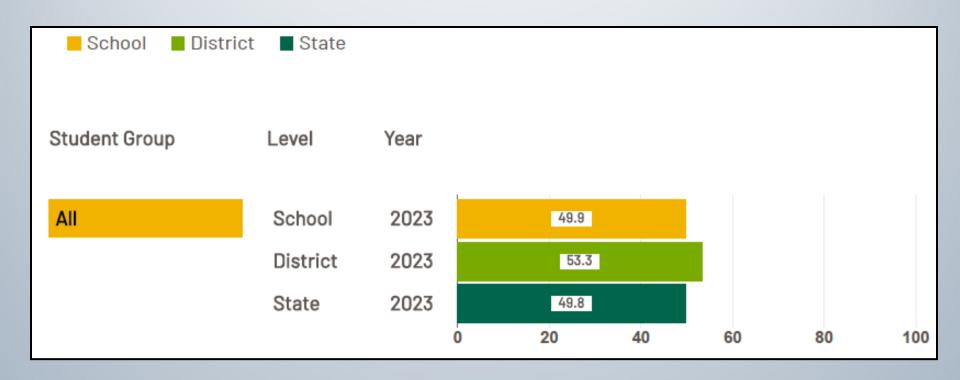
Mathematics 2023 IAR Percent of District Students Achieving Proficiency by Grade Level



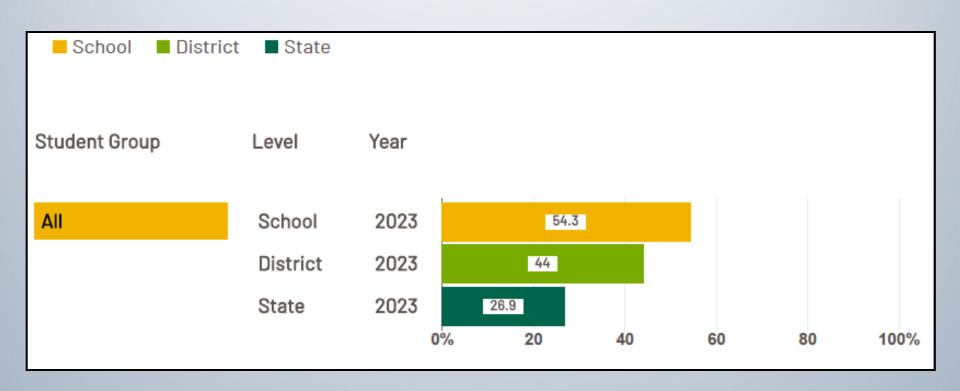
English Language Arts Proficiency IAR Spring 2023 – Concord Elementary School



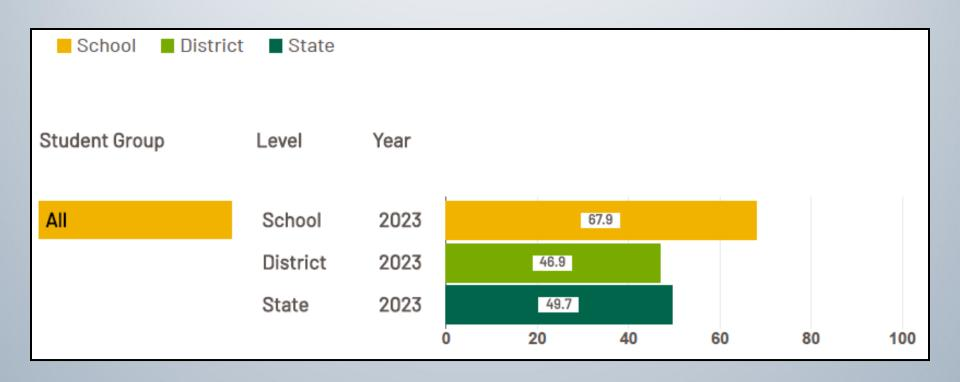
English Language Arts GrowthIAR Spring 2023 – Concord Elementary School



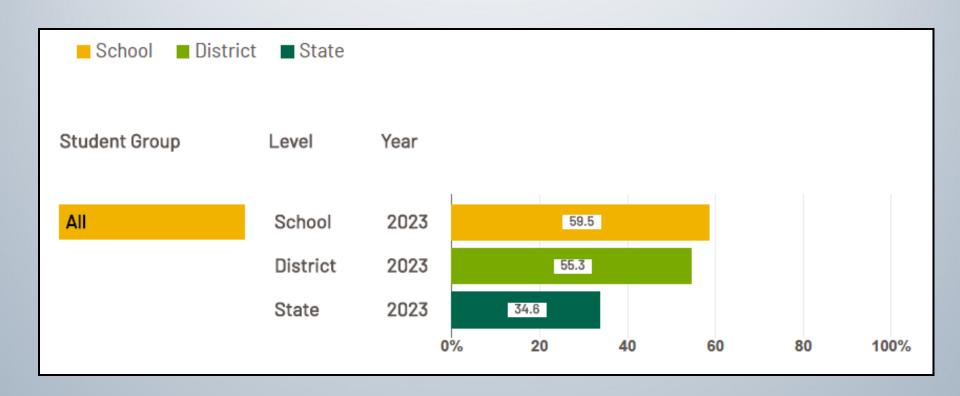
Mathematics Proficiency IAR Spring 2023 – Concord Elementary School



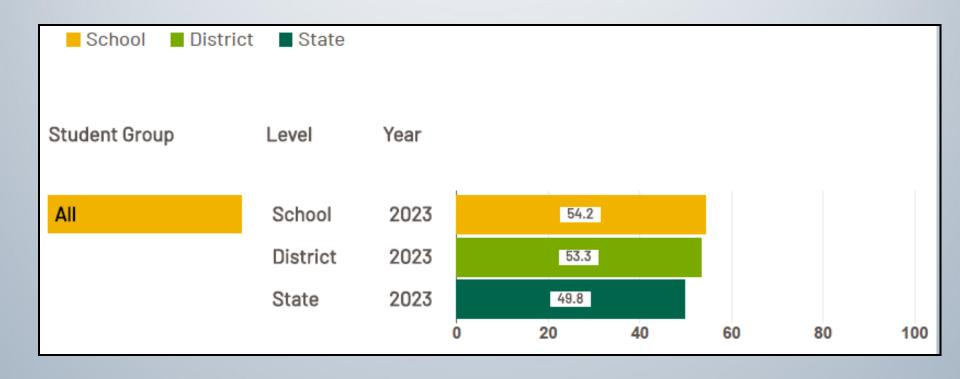
Mathematics Growth IAR Spring 2023 – Concord Elementary School



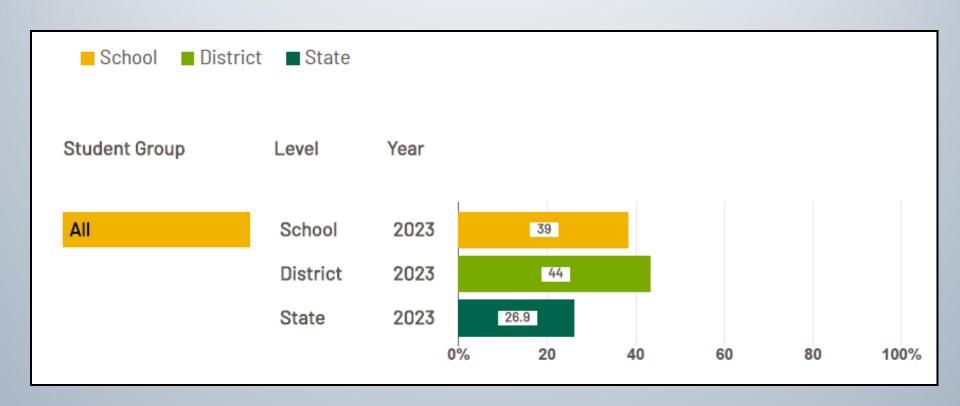
English Language Arts Proficiency IAR Spring 2023 – Cass Junior High School



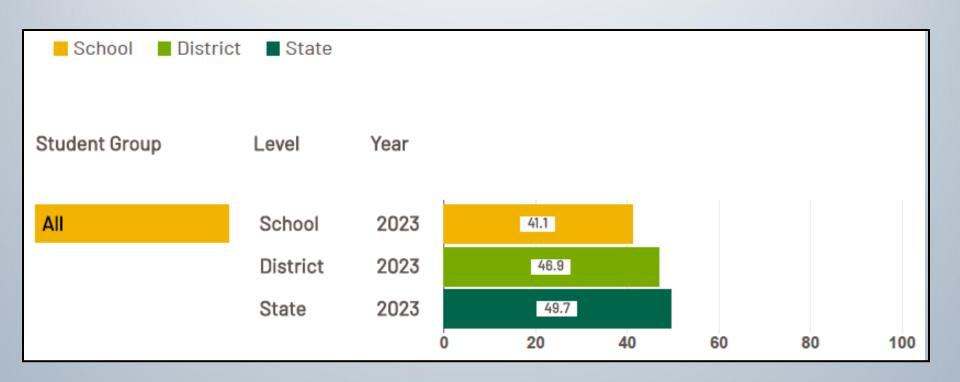
English Language GrowthIAR Spring 2023 – Cass Junior High School



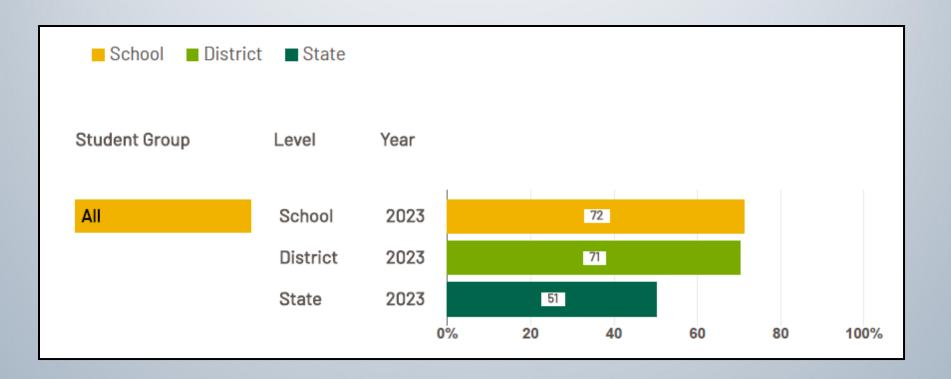
Mathematics ProficiencyIAR Spring 2023 – Cass Junior High School



Mathematics Growth IAR Spring 2023 - Cass Junior High School



Science Proficiency IAR Spring 2023 – Cass Junior High School



For More Information

Cass School District 63
8502 Bailey Road
Darien, Illinois 60561
331-481-4000
mcross@cassd63.org

www.cassd63.org www.illinoisreportcard.com

